

Financial Overview Dashboard

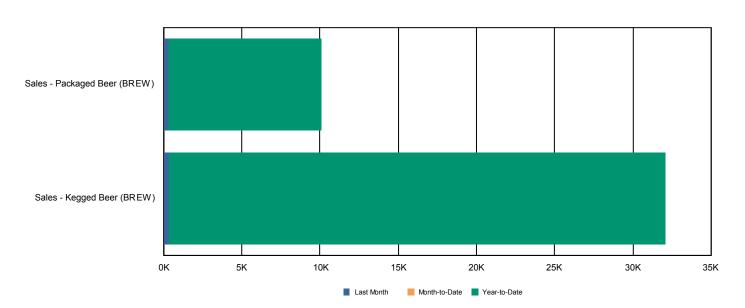
as of 3/31/2015

(i)

Cash & Revenues

| Cash Balances 'as-of' | | 3/31/2015 | 2/28/2015 | | |
|--|-------------|--------------|--------------|--|----------------------------------|
| Check Clearing Account (CORP) | | \$ 102,662 | \$ 102,662 | | Check Clearing Accoun |
| Checking Account 1 (CORP) | | \$ 1,497,595 | \$ 1,497,595 | Checking Account 2 (CORP) 22.77% | (CORP) 4.95% |
| Checking Account 2 (CORP) | | \$ 471,929 | \$ 471,929 | | |
| System Assets - Checking Account (SYS) | | \$(238,395) | \$(238,395) |) | |
| | Total Cash: | \$ 1,833,792 | \$ 1,833,792 | - | |
| | | | | | Checking Account 1 (CORP) 72.27% |

| | | Month | | Year | Add'I Sales | Expected | Last | % of |
|------------------------------|-----------------|---------|------|---------|-------------|------------|-------|--------|
| Revenue Accounts | | To Date | % of | To Date | Expected | MTD Totals | Month | Change |
| Sales - Packaged Beer (BREW) | | - | -% | 10,066 | 2,101 | 2,101 | 320 | 557% |
| Sales - Kegged Beer (BREW) | | - | -% | 32,097 | - | - | 300 | -100% |
| | Revenue Totals: | 0 | -% | 42,163 | 2,101 | 2,101 | 620 | 239% |





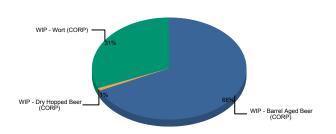
Financial Overview Dashboard

as of 3/31/2015

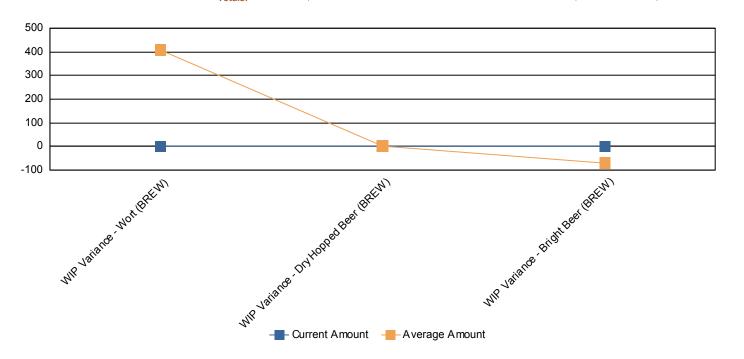
(i)

Work in Process

| WIP Accounts | | Balance | % of total |
|-------------------------------|---------|-----------|---------------|
| WIP - Wort (CORP) | | \$(594) | 32% |
| WIP - Dry Hopped Beer (CORP) | | \$ 15 | -1% |
| WIP - Barrel Aged Beer (CORP) | | \$(1,283) | 69% |
| | Totals: | \$(1,862) | |



| | | | | | | | (****) Denotes unfavo | rable Change |
|---------------------------------------|---------|-------|------------------------------------|---------|--------|---------|-----------------------|--------------|
| | | 3/1 - | Prior 3 Months (1st of Month - To) | | | | Current vs Average | |
| WIP Variance Account | | 3/31 | 2/28 | 1/31 | 12/31 | Average | Amount | % |
| WIP Variance - Wort (BREW) | | \$- | \$117 | \$951 | \$156 | \$408 | \$408 | 0% |
| WIP Variance - Dry Hopped Beer (BREW) | | \$- | \$- | \$9 | (\$6) | \$1 | \$1 | 0% |
| WIP Variance - Bright Beer (BREW) | | \$- | \$- | (\$161) | (\$52) | (\$71) | (\$71) | (100%) |
| | Totals: | \$ - | \$ 117 | \$ 799 | \$ 98 | \$ 338 | \$ 338 | 0% |



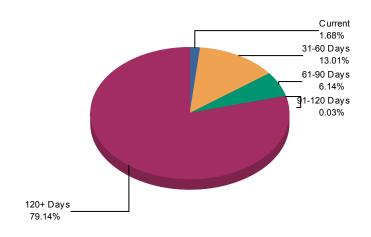
(i)

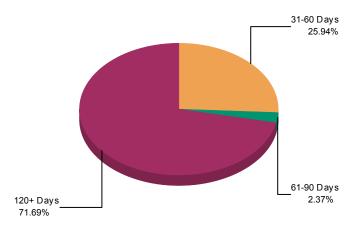


Financial Overview Dashboard

as of 3/31/2015

Business Partner Activity





Receivables Aging as of 3/31/2015

| 0-30 Days: | \$5,921 |
|--------------|-----------|
| 31-60 Days: | \$45,992 |
| 61-90 Days: | \$21,716 |
| 91-120 Days: | \$99 |
| 120+ Days: | \$279,729 |
| Grand Total: | \$353,457 |

A/R Aging Details

Payables Aging as of 3/31/2015

| 0-30 Days: | \$0 |
|--------------|----------|
| 31-60 Days: | \$18,180 |
| 61-90 Days: | \$1,660 |
| 91-120 Days: | \$0 |
| 120+ Days: | \$50,248 |
| Grand Total: | \$70.088 |

A/P Aging Details

Top 5's

Customer Balances (as % of aging)

| Western Eagle Disitributing | \$80,046.60 | 23% |
|-------------------------------------|-------------|-----|
| Pennsylvania Beer Distributors Inc. | \$75,447.73 | 21% |
| Pacific Distributing Inc. | \$57,823.41 | 16% |
| RA Jacksons | \$19,297.60 | 5% |
| RJ Barrinton Dist. | \$17,028.30 | 5% |

Vendor Balances (as % of aging)

| Country Malt | \$50,000.00 | 71% |
|-----------------|-------------|-----|
| Briess | \$19,840.00 | 28% |
| A-1 CIP Systems | \$125.00 | 0% |
| AT&T | \$123.32 | 0% |